
Brand Guidelines

The Roblox Brand Guidelines is a reflection of a company who's matured after an incredible 10+ year growth.

The following pages detail the guiding principals of how to use the building blocks that make Roblox the brand it is today. Careful attention should be given to each element to ensure a cohesive brand across all touchpoints. Roblox Brand Guidelines





Primary Logo & Icon


The Roblox logo emobies the companies unique personality, stemming from the DNA of Dave Baszucki's first company, Interactive Physics. The mark is the heart of our identity, consiting of the logotype and our Tilt icon. The Tilt Icon should be used sparingly in isolation of the full logo design where needed.

Roblox Brand Guidelines







Secondary Logo & Icon



Our secondary logo lockups provide flexibility using the identity across mediums where a lighter background color is required, such as stationary or apparel.

Poblox Brand Guidelines

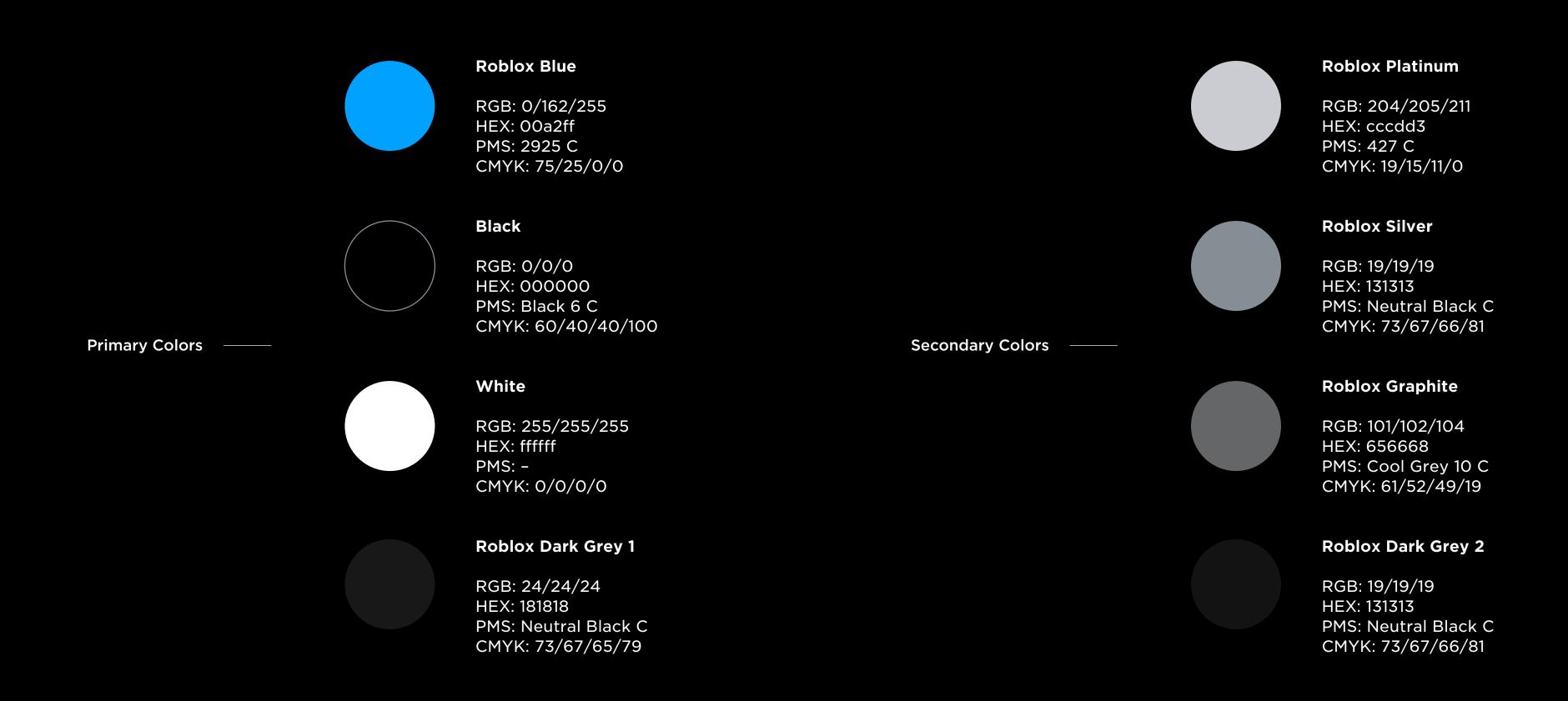




Logo & Icon Clear Space

A minimum area of space must always surround the Roblox logo and icon. Horizontal and vertical clear space is based upon the counter size of the logo's square shaped letter 'O.' The clear space gives our logo a buffer ensuring that taglines or other visual elements do not advance into our logo.

Roblox Brand Guidelines



Brand Colors

Our brand has matured, as has our color palette. The use of a strong contrasting black & white accented by hues of grey give our brand a sophisticated and refined feel. The Roblox Blue color is used for accents, and for the Studio Icon color.

Roblox Brand Guidelines p_9





DO NOT STRAIGHTEN THE "O"

DO NOT USE THE RED LOGO

DO NOT MAKE ALTERATIONS OR SUBSTITUTIONS





DO NOT RECOLOR

DO NOT APPLY OUTLINES

DO NOT MAKE ALTERATIONS OR SUBSTITUTIONS

Improper Use

The Roblox logo should always be used to the exacting proportions and colors for which it was designed. The examples above are a few ways in which the logo should never be used. This is not a complete list, but it showscases some of the most common uses.